Presence of the Asian horse *Sinohippus* in the Miocene of Europe

MANUEL J. SALESA, ISRAEL M. SÁNCHEZ, and JORGE MORALES



Salesa, M.J., Sánchez, I.M., and Morales, J. 2004. Presence of the Asian horse *Sinohippus* in the Miocene of Europe. *Acta Palaeontologica Polonica* 49 (2): 189–196.

The Anchitheriinae are a group of browsing horses with a widespread distribution throughout the Miocene. The subfamily includes the genera *Hypohippus*, *Megahippus*, *Kalobatippus*, *Anchitherium*, and *Sinohippus*. In the present paper we compare the remains of a giant anchitherine from the Spanish site of Nombrevilla-1, "*Anchitherium*" sampelayoi, with other species of *Anchitherium* from Europe, the North American genera *Megahippus* and *Hypohippus*, and the Asian genus *Sinohippus*. These comparisons allow us to suggest the inclusion of this large Spanish browsing horse in the Asian genus *Sinohippus*, rather than in *Anchitherium*. This proposal is made on the basis of some morphological traits from the upper cheek teeth of the Nombrevilla-1 fossils, and their large size, which clearly is outside the range of all other known European *Anchitherium*.

Key words: Mammalia, Anchitheriinae, Anchitherium, Sinohippus, browsers, Miocene, Spain.

Manuel J. Salesa [mcns188@mncn.csic.es], Israel M. Sánchez [mcnm189@mncn.csic.es], and Jorge Morales [mcnm166@mncn.csic.es], Departamento de Paleobiología, Museo Nacional de Ciencias Naturales-CSIC, José Gutiérrez Abascal, 2, 28006 Madrid, Spain.

Introduction

The Anchitheriinae are an extinct subfamily of Equidae with a widespread distribution throughout the Miocene. They are considered as browsing horses that probably occupied forested habitats (Forstén 1991). The genera Hypohippus and Megahippus were large-sized horses known from the Early to Late Miocene faunas of North America (MacFadden 1998), whereas the medium-sized Kalobatippus is restricted to the Early Miocene of North America (MacFadden 1998). The genus Anchitherium, of medium size, is known from the Early to the Late Miocene of Eurasia and North America (Forstén 1990, 1991; Sánchez et al. 1998; Tleuberdina and Forstén 2001) and Sinohippus is only known in the Vallesian and maybe in the Turolian (Late Miocene) of China and Mongolia (Forstén 1982; McKenna and Bell 1997; Qiu 1990; Zhai and Cai 1984). Sinohippus has not been considered in most of the studies about the Anchitheriinae due to the scarcity of its fossil remains and doubts about its systematic value.

The genus *Anchitherium* is the best-known member of the subfamily Anchitheriinae. It has its first occurrence in the fossil record in the Late Ramblian (Early Miocene) of Wintershof-West (Germany) (Bruijn et al. 1992) and Chilleurs and Neuville (France) (Abusch-Siewert 1983), both in the zone MN 3 (Early Miocene, 20 Ma). The first record in the Iberian Peninsula is from Agreda (province of Soria, Spain; MN 3) (Sánchez et al. 1998). Thereafter, this genus becomes a typical component in the mammalian Iberian faunas until the Early Vallesian (MN 9, 11 Ma), when it becomes extinct. At the

same time, the North American tridactyl equid Hipparion Christol, 1832, arrives in Eurasia (Alberdi 1989; Bernor et al. 1980, 1988, 1996; Sondaar and Staesche 1978; Falbusch 1976). However, it seems that these two genera coexisted for a short time, because they have been discovered associated in several sites including Nombrevilla-1 (Spain) (Villalta and Crusafont 1945), Doué-la-Fontaine and Soblay (France) (Ginsburg et al. 1979; Sondaar 1971), Holzmannsdorfberg (Austria) (Mottl 1970), Uçak (Turkey) (Ozansoy 1969), and Gaiselberg (Austria) (Thenius 1950). Some of these latest Anchitherium were similar in size to previous populations, whereas others, such as the Soblay, Doué-la-Fontaine, Eçme-Akçaköi (Sondaar and Staesche 1975) and Nombrevilla-1 specimens, could be considered as giant Anchitheriinae. These large forms appeared suddenly in the fossil record, without a clear connection with previous species. The presence at the same time of typical medium-sized Anchitherium and giant anchitherines could suggest an external origin for the latter. Unfortunately, these large forms are mainly known from some upper and lower cheek teeth, and there are few postcranial remains. Villalta and Crusafont (1945) studied the material from Nombrevilla-1 and they created a new species, Anchitherium sampelayoi, for this unexpected giant Spanish Vallesian anchitherine.

Sánchez et al. (1998) proposed a hypothesis to explain the evolution of *Anchitherium* in the Iberian Peninsula: they identified two successive radiations, with relatively high species diversity. One of these lineages was present in the Early and Middle Aragonian (Early Miocene), whereas the other was restricted to the Middle and Late Aragonian (Middle

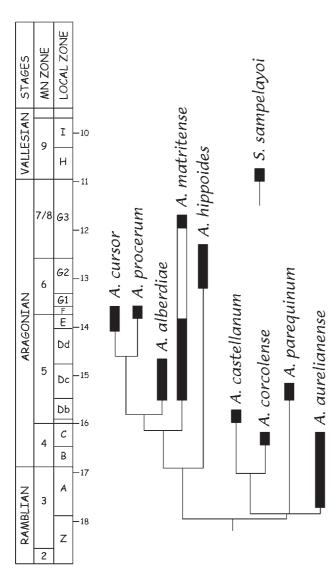


Fig. 1. Cladogram proposed by Sánchez et al. (1998) for the Iberian Anchitheriinae, showing the relationships between the two lineages of *Anchitherium*. Abbreviations: A., *Anchitherium*; S., *Sinohippus*.

Miocene) (Sánchez et al. 1998). "Anchitherium sampelayoi" could not be included in either of these two lineages because of the lack of skeletal remains (Fig. 1). In both groups an increase of the relative size of cheek teeth took place, perhaps related to the climate aridity of the Middle Aragonian (Alcalá et al. 2000; Calvo et al. 1993; Daams et al. 1988; Forstén 1991) or more probably to the appearance of thermal seasonality (Hernández Fernández et al. 2003). Nevertheless, these species do not show an increase in body size throughout their temporal distribution, and species with different masses have been found together in some fossil sites of different ages (Forstén 1991; Sánchez et al. 1998).

Anchitherium sampelayoi was accepted as a valid species, but its systematic position was uncertain because it was only known from very scarce dental material, being its postcranial skeleton absent in the Nombrevilla-1 sample. However, the dentition of this species is so large compared with other Anchitherium species (Sánchez et al. 1998), that the postcranial skeleton would be probably gigantic for this genus. Other Anchitheriinae, as some species of the North American genera *Hypohippus* and *Megahippus*, and the Asian genus *Sinohippus*, have dentitions with similar size and morphology, and they are the largest species among the Anchitheriinae.

Materials and methods

The dental remains of Nombrevilla-1 have been compared with the fossils of *Sinohippus* (Forstén 1982) and the two North American giant anchitherines *Hypohippus* and *Megahippus* from the Vertebrate Paleontology Collections of the AMNH. We chose the species *H. giganteus*, from Xmas Quarry (Middle Clarendonian, Late Miocene, Nebraska) (Alroy 2002), and *M. matthewi* from the Ash Hollow Formation, Cap Rock Member (Early Clarendonian, Middle Miocene, Nebraska) (Janis et al. 1998), because they are very well represented.

Nomenclature and metrical parameters of teeth follow Sánchez et al. (1998).

Institutional abbreviations.—AMNH, American Museum of Natural History, New York, USA; IGME, Instituto Geológico y Minero de España, Madrid, Spain; IPS, Institut Paleontologic "Miquel Crusafont", Sabadell, Spain; MLS, Museo "La Salle", Teruel, Spain; MNCN, Museo Nacional de Ciencias Naturales, Madrid, Spain.

Systematic palaeontology

Class Mammalia Linnaeus, 1758 Order Perissodactyla Owen, 1848 Family Equidae Gray, 1821 Subfamily Anchitheriinae Leidy, 1869 Genus *Sinohippus* Zhai, 1962 *Sinohippus sampelayoi* (Villalta and Crusafont, 1945).

Figs. 1-4.

Synonyms: Anchitherium sampelayoi Villalta and Crusafont, 1945: figs. 1–4; Anchitherium ezquerrae sampelayoi Abusch-Siewert, 1983: pl. 3: 2.

Holotype: IGME 1175M (Fig. 2), Right hemimandible with p2, d2, p3, d3, p4, d4, m1, m2, and m3 (see Villalta and Crusafont 1945: figs. 1–3).

Paratype: IPS-70, Fragment of left hemimandible with d2 and d3 (see Villalta and Crusafont 1945: fig. 4).

Other material examined: IPS-2001, fragment of hemimandible with p4, m1 and m2 (Fig. 3). There is a cast of an unpublished fragment of maxilla with P3 and P4 (Fig. 4), deposited in the MNCN, which give the only information about the upper dentition of this species; the original specimen belongs to MLS.

Type locality: Nombrevilla-1 (Calatayud-Daroca Basin, province of Zaragoza, Spain).



Fig. 2. *Sinohippus sampelayoi*, IGME 1175M, holotype. Fragment of right hemimandible with p2, d2, p3, d3, p4, d4, m1, m2, and m3. In occlusal (A), buccal (B), and lingual (C) views.




Fig. 3. *Sinohippus sampelayoi*, IPS 2001. Fragment of left hemimandible with p4, m1 and m2. In occlusal (**A**), lingual (**B**), and buccal (**C**) views.

Age: Early Vallesian (basal Late Miocene) (zone MN 9 of Mein 1975). *Other localities*: Soblay and Doué-la-Fontaine (France), and Eçme-Akçaköi (Turkey).

Diagnosis.—In Villalta and Crusafont (1945: 78): "terminal, derived *Anchitherium* of large size, with marked tendency to hypsodonty, basal cingulum almost obsolete, mainly in the juvenile teeth; more evident homeodonty than in the primitive forms, milk teeth highly reduced, special shape of d2"; additionally: upper premolars with marked buccal cingulum and absence of lingual cingulum, hypostyle without connection with the metalophe, and absence of crochet.

Discussion

The Anchitheriinae fossil material from Nombrevilla-1, Doué-la-Fontaine, Soblay and Eçme-Akçaköi clearly shows a larger size than any other fossil remains known in Europe for this group (Forstén 1982; Sánchez et al. 1998; Sondaar 1971; Villalta and Crusafont 1945), and it is very similar, in size and morphology, to the gigantic genera *Sinohippus*, *Megahippus*, and *Hypohippus*. The dentition of the Anchitheriinae is very primitive and conservative within the Equidae, and there are few morphological differences between the included genera (Evander 1989; Forstén 1973, 1982; MacFadden 1998; Sánchez et al. 1998). Consequently, the separation between species of similar dental size can be very difficult if there are no postcranial elements or complete skulls available.

The last species of *Anchitherium* present in the European record do not show an increase in dental size compared with the previous populations of this genus, so there is no possible relationship between these last survivors and *S. sampelayoi* (Fig. 5). It is very interesting that the dental remains of *Anchitherium* from Nombrevilla-2, only slightly older than Nombrevilla-1, have the expected size of an anchitherine of this period, showing no evidence of the beginning of an increase in the size of this element. The other European populations of *Anchitherium* do not show any trace of size increase (Sanchez et al. 1998).

Remains of big anchitherines present in the Vallesian sites of Eçme Akçaköy, Inönü-I and Çanakale-Alcitepe (Turkey) and Soblay (France) (Forstén 1990; Sondaar 1971; Sondaar and Staesche 1975) of similar age to Nombrevilla-1, would represent the same form. There is another large anchitherine in the Late Miocene (Vallesian age, MN 9 to 10) of Shansi (China) (Forstén 1982, 1991), described as *A. zittelli* by Schlosser (1903) and included in *Hypohippus* by Osborn (1918). Zhai (1962) created the new genus *Sinohippus* for this species, and Abusch-Siewert (1983) included it in the genus *Anchitherium*. The equid from Shansi is very similar to the species from Nombrevilla-1, although it can be distinguished from the Spanish form by its lower crowned cheek teeth and a clearly developed lingual cingulum in the lower cheek teeth. These differences could be considered to be of




Fig. 4. Sinohippus sampelayoi, MNCN 50110. Occlusal view of fragment of right maxilla with P3–P4.

species level significance, and both forms should be placed in the genus *Sinohippus*.

Fig. 6 shows the great size difference in the dentition of the European anchitherines and the American species Hypohippus giganteus and Megahippus matthewi. It can also be seen that the anchitherine from Nombrevilla-1 has larger cheek teeth than the European Anchitherium, and only slightly smaller cheek teeth than Hypohippus and Megahippus. Most of the North American species of the genus Hypohippus, such as H. affinis Leidy, 1858, H. equinus (Scott, 1893), H. osborni Gidley, 1907, and H. nevadensis Merriam, 1913 are smaller and earlier (Middle Miocene). Only H. giganteus and M. matthewi, from Late Miocene, are similar sized animals to Sinohippus. The second lower deciduous and permanent premolars of the Nombrevilla-1 species are very short in relation to the other lower teeth, as Villalta and Crusafont (1945) noted. The available remains from Shansi (one p2, d2, p3, and m1) have similar proportions to the Spanish form, with larger size than the European Anchitherium, and a relatively short p2 and d2 (Forstén 1982). This relative reduction of p2 and d2 is not present in Hypohippus and Megahippus.

As we have stressed, the dental morphology of the Anchitheriinae is very conservative (Abusch-Siewert 1983; Forstén 1973, 1982; Sánchez et al. 1998) so this reduction in the premolars from Nombrevilla-1 and Shansi is sufficient to distinguish between the North American and Eurasian giant Anchitheriinae. In the Iberian anchitherines, Sánchez et al. (1998) described an increase in relative dental size in some species, and percentage differences in the presence of some features on the occlusal surface. The fossil material from Nombrevilla-1 is very scarce, so it is impossible to make a quantitative study; nevertheless, its large size makes evident that this species is different from any other Anchitheriinae known in the European fossil record, and very similar to *Sinohippus zitelli* from China and Mongolia.

Hypohippus and *Megahippus* can be distinguished by some morphological traits, such as the presence of a continu-

ous lingual cingulum in the upper cheek teeth, which is present in *Megahippus* and absent in *Hypohippus* (Osborn 1918; Mawby 1968; MacFadden 1982). The upper premolars of *S. sampelayoi* from Nombrevilla-1, and *S. zitteli* lack the cingulum (Fig. 4), so these species are more similar to *Hypohippus* than to *Megahippus*. Nevertheless, *Sinohippus* can be clearly distinguished from *Hypohippus* in the development of the preorbital fossa, without sharp anterior boundaries that are present in *Hypohippus* and *Megahippus* (Forstén 1982). In that character *Sinohippus* resembles the Old World *Anchitherium*, and that suggests a phylogenetic relationship between these two genera, as pointed out by MacFadden (1998).

In our opinion, the anchitherine fossils from Nombrevilla-1 are more closely related to *Sinohippus* than to the European *Anchitherium*, and we identify them as *Sinohippus sampelayoi*. This assignment to the Asian genus is justified by the size of the dental remains of this species, which are larger than that of any other species of European *Anchitherium*, and by the morphological features in the cheek teeth, such as absence of a lingual cingulum in the upper cheek teeth and relatively high crown and absence of lingual cingulum in the lower cheek teeth. In addition to this, *S. sampelayoi* can be distinguished from the other Iberian anchitherines and the smaller species of *Hypohippus* by its larger dental size, by a d2 with protolophid-paralophid reduced in width, and a relative shorter p2 (Villalta and

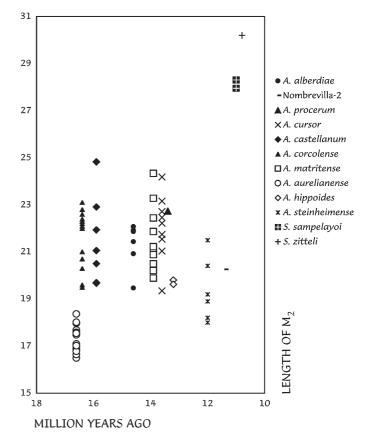


Fig. 5. Comparison in the size of m2 in the genera *Anchitherium* and *Sinohippus* along their distribution in the Eurasian record. Abbreviations: A., *Anchitherium*; S., *Sinohippus*.

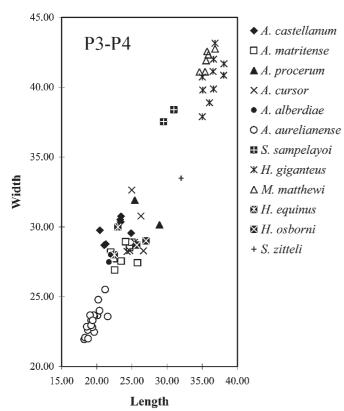


Fig. 6. Relationship between length and width of P3–P4 in different European species of *Anchitherium* and the giant anchitheres. Abbreviations: A., *Anchitherium*; H., *Hypohippus*; M., *Megahippus*; S., *Sinohippus*.

Crusafont 1945). This reduction in the size of d2 and p2 can be also observed in the other species of *Sinohippus*, *S. zitelli* from East Asia.

Palaeobiogeographical and palaeoecological implications

Two equid migrations have been classically recognized in the European Miocene: *Anchitherium* in the early Aragonian (Early Miocene), and *Hipparion* at the beginning of the Vallesian (Late Miocene) (Alberdi 1989; Alberdi and Bonadonna 1990; Morales et al. 1999). The sudden appearance of *Sinohippus* in the European faunas supports the hypothesis that this animal was part of the immigration event from eastern Asia, in which the genus *Hipparion* was also included. Despite its great size, this giant anchitherine would be more related to the Eurasian *Anchitherium*, than to the North American genera *Hypohippus* and *Megahippus*.

Sinohippus fossils are not very abundant in the fossil record, whereas *Hipparion* remains are common in Upper Miocene–Pliocene fossil sites. This fact could reflect differences in their ecological preferences. It is possible that the new climate conditions of the Eurasian ecosystems, more arid than in the Middle Miocene (Alberdi and Bonadonna 1990; Alcalá et al. 2000; Bernor et al. 1990; Calvo et al. 1993; Forstén 1991; Salesa et al. 2001), were not the preferred habitat for a giant browser such as *Sinohippus*, which was more closely restricted to the more forested habitats, and so this animal became a rare component in the mammalian faunas. Hernández Fernández et al. (2003) identified the biome of Nombrevilla-1 as a savannah, which could then explain the scarcity of *S. sampelayoi* in this fossil community.

Because the last European species of Anchitherium are medium-sized horses, it is difficult to find a link between them and S. sampelayoi. This species could be a giant descendant of some population of Asian Anchitherium that showed a rapid increase in size. S. zitteli shows an increase in size in relation to S. sampelayoi, which would be a parallel tendency to the North American genera Hypohippus and Megahippus, as Forstén (1982) has pointed out.

Sinohippus sampelayoi would have been a very rare component of the Vallesian faunas, in the same way that the larger Sinohippus zitteli from the Upper Miocene of China and Mongolia, probably inhabiting the more forested areas (Viret 1945). These giant forms would have remained in Eurasia for a short time, and they are not recorded at the end of the Late Miocene. The changes in the climatic conditions, which started in the Middle Miocene, probably favoured the more cursorial and hypsodont equids such as *Hipparion*, that crossed Beringia at that time from North America, reaching the Iberian Peninsula around 11 million years ago (at the beginning of the zone MN 9). The giant browsing equid Sinohippus was able to follow the same route into Europe in that dispersal event, reaching the Iberian Peninsula and Turkey, but probably with a duration too short to have been registered more widely in the fossil faunas.

Final remarks

The inclusion of "Anchitherium" sampelayoi in the Asian genus Sinohippus changes the traditional point of view about the evolution of the subfamily Anchitheriinae in Eurasia. Until now, it was assumed that the North American branch of this subfamily had a successful evolutionary history, with at least three different genera (Anchitherium, Hypohippus, and Megahippus), whereas there was a very different situation in Eurasia. There, Anchitherium remained as the only known Anchitheriinae, except for the giant species Sinohippus zitelli from China, which was of unclear origin. In the new scenario, an Asian species of Anchitherium evolved into the genus Sinohippus, reaching the Iberian Peninsula at least at the beginning of the Vallesian age, 11 Ma.

In our scheme, the taxonomic diversity of the European branch of Anchitheriinae increases at the end of its biochronological range, with the presence of a giant form, *Sinohippus*. This anchitherine could have been widely distributed all over Eurasia, although it presence in the fossil samples is very scarce, probably reflecting its ecological preferences as a forest giant browser.

Acknowledgments

Dr. Robert Evander and Dr. John Alexander (AMNH), Dr. Jordi Agustí, Dr. Salvador Moyà and Dr. Meike Köhler (ISP) and Silvia Menéndez and Montserrat de la Fuente (IGME) were helpful in the access to the collections under their supervision. Dr. Angel Galobart, from Institut Paleontologic "Miquel Crusafont", Sabadell, took the photos of the specimens illustrated in Fig. 3. We are grateful to Professor Alan Turner (Liverpool John Moores University) for reviewing the English of the manuscript. We also thank Dr. Pablo Peláez-Campomanes (MNCN) and the reviewers of this paper, Dr. Manuel Hernández Fernández (Yale University) and Dr. Bruce MacFadden (Florida Museum of Natural History), for their helpful comments. This research was supported by a Collection Study Grant from the AMNH and for the project MCYT-DGI-SGPDI BTE2002-00410 from the Spanish Government.

References

- Abusch-Siewert, S. 1983. Gebißmorphologische Untersuchungen an eurasiatischen Anchitherien (Equidae, Mammalia) unter besonderer Berücksichtigung der Fundstelle Sandelzhausen. *Courier Forschungsinstitut Senckenberg* 62: 1–361.
- Alberdi, M.T. 1989. A review of Old World hipparionine horses. *In*: D.R. Prothero and R.M. Schoch (eds.), *The Evolution of Perissodactyls*, 234–261. Oxford University Press, New York.
- Alberdi, M.T. and Bonadonna, F.P. 1990. Climatic changes and presence of *Hipparion* in the Mediterranean area. *Paléobiologie continentale* 17: 281–290.
- Alcalá, L., Alonso-Zarza, A.M., Álvarez Sierra, M.A., Azanza, B., Calvo, J.P., Cańaveras, J.C., van Dam, J.A., Garcés, M., Krijgsman, W., van der Meulen, A.J., Morales, J., Peláez-Campomanes, P., Pérez González, A., Sánchez Moral, S., Sancho, R., and Sanz Rubio, E. 2000. El registro sedimentario y faunístico de las cuencas de Calatayud-Daroca y Teruel. Evolución paleoambiental y paleoclimática durante el Neógeno. *Revista de la Sociedad Geológica de España* 13 (2): 323–343.
- Alroy, J. 2002. North American fossil mammal systematics database. http://www.nceas.ucsb.edu/~alroy/nafmsd.html.
- Bernor, R.L., Woodburne, M.O., and van Couvering, J.A. 1980. A contribution to the chronology of some Old World Miocene faunas based on hipparionine horses. *Géobios* 13 (5): 705–739.
- Bernor, R.L., Kovar-Eder, J., Lipscomb, D., Rögl, F., Sen, S., and Tobien, H. 1988. Systematic, stratigraphic, and paleoenvironmental contexts of first-apperaing *Hipparion* in the Vienna Basin, Austria. *Journal of Vertebrate Paleontology* 8 (4): 427–452.
- Bernor, R.L., Kovar-Eder, J., Suc, J.P., and Tobien, H. 1990. A contribution to the evolutionary history of European Late Miocene age hipparionines (Mammalia: Equidae). *Paléobiologie continetale* 17: 291–309.
- Bernor, R.L., Koufos, G.D., Woodburne, M.O., and Fortelius, M. 1996. The evolutionary history and biochronology of European and Southwest Asian Late Miocene and Pliocene hipparionine horses. *In*: R.L. Bernor, V. Fahlbusch, and H.W. Mittmann (eds.), *The Evolution of Western Eurasian Neogene Mammal Faunas*, 307–338. Columbia University Press, New York.
- Bruijn, H., de, Daams, R., Daxner-Hock, G., Fahlbusch, V., Ginsburg, L., Mein, P., and Morales, J. 1992. Report of the RCMNS working group on fossil mammals, Reisensburg, 1990. *Newsletter in Stratigraphy* 26 (2/3): 65–118.
- Calvo, J.P., Daams, R., Morales, J., López-Martínez, N., Agustí, J., Anadón, P., Armenteros, I., Cabrera, L., Civis, J., Corrochano, A., Díaz-Molina, M., Elizaga, E., Hoyos, M., Martín-Suarez, E., Martínez, J., Moissenet, E., Muńoz, A., Pérez-García, A., Pérez-González, A., Portero, J.M.,

Robles, F., Santisteban, C., Torres, T., van der Meulen, A.J., Vera, J.A., and Mein, P. 1993. Up-to-date Spanish continental Neogene synthesis and paleoclimatic interpretation. *Revista de la Sociedad Geológica de España* 6 (3–4): 29–40.

- Christol, J. de. 1832. Description of *Hipparion*. Annales Scientifiques de l'Industrie du Midi de la France 1: 180–181.
- Daams, R., Freudenthal, M., and van der Meulen, A.J. 1988. Ecostratigraphy of micromammal faunas from the Neogene of Spain. *In*: M. Freudenthal (ed.), Biostratigraphy and Paleoecology of the Neogene micromammalian faunas from the Calatayud-Teruel Basin (Spain). *Scripta Geologica, Special Issue* 1: 287–302.
- Evander, R.L. 1989. The evolution of the family equidae. *In*: D.R. Prothero and R.M. Schoch (eds.), *The Evolution of Perissodactyls*, 109–127. Oxford University Press, New York.
- Falbusch, V. 1976. Report on the International Symposium on Mammalian Stratigraphy of the European Tertiary. *Newsletter in Stratigraphy* 5 (2/3): 160–167.
- Forstén, A.M. 1973. Size and shape evolution in the cheek teeth of fossil horses. *Acta Zoologica Fennica* 137: 1–31.
- Forstén, A.M. 1982. The taxonomic status of the Miocene horse genus *Sinohippus. Paleontology* 25 (3): 673–679.
- Forstén, A.M. 1990. Anchitherium from Paçalar, Turkey. Journal of Human Evolution 19 (4–5): 471–478.
- Forstén, A.M. 1991. Size trends in holarctic Anchitherines (Mammalia, Equidae). *Journal of Paleontology* 65: 147–159.
- Gray, J.E. 1821. On the natural arrangement of vertebrose animals. London Medical Repository 15 (1): 296–310.
- Ginsburg, L., Janvier, P., Mornand, J., and Pouit, D. 1979. Découverte d'une faune de Mammifères terrestres d'âge vallésien dans le falun miocène de Doué-la-Fontaine (Maine-et-Loire). *Comptes Rendus sommaires de la Societé Géologique de France* 5–6: 223–227.
- Hernández Fernández, M., Salesa, M. J., Sánchez, I. M. and Morales, J. 2003. Paleoecología del género Anchitherium (Equidae, Perissodactyla, Mammalia) en España: evidencias a partir de las faunas de macromamíferos. Coloquios de Paleontología, volumen extraordinario 1: 253–280.
- Janis, C.M., Scott, K.M., and Jacobs, L.L. 1998. Evolution of Tertiary Mammals of North America. 691 pp. Cambridge University Press, Cambridge.
- Leidy, J. 1869. The extinct mammalian fauna of Dakota and Nebraska, including an account of some allied forms from other localities, together with a synopsis of the mammalian remains of North America. *Journal of the Academy of Natural Sciences of Philadelphia* 2: 1–472.
- Linnaeus, C. 1758. Systema Naturae per regna tria naturae, secundum classis, ordines, genera, species cum characteribus, differentiis, synonymis, locis. 823 pp. Laurentii Salvii, Stockholm.
- MacFadden, B. 1982. New species of primitive three-toed browsing horse from the Miocene phosphate mining district of Central Florida. *Florida Scientist* 45 (2): 117–125.
- MacFadden, B. 1998. Equidae. In: C.M. Janis, K.M. Scott, and L.L. Jacobs (eds.), Evolution of Tertiary Mammals of North America, 537–559. Cambridge University Press, Cambridge.
- Mawby, J.E. 1968. *Megahippus* and *Hypohippus* (Perissodactyla, Mammalia) from the Esmeralda Formation of Nevada. *PaleoBios* 7: 1–13.
- McKenna, M.C. and Bell, S.K. 1997. *Classification of Mammals above the Species Level*. 631 pp. Columbia University Press, New York.
- Mein, P. 1975. Biozonation du neogène Mediterranée a partir des mammifères. Proceedings of the VI Congress of the Regional Committee on Mediterranean Neogene Stratigraphy, Bratislava, 77–81.
- Morales, J., Nieto, M., Kholer, M., and Moyf-Solf, S. 1999. Large mammals from the Vallesian of Spain. In: J. Agustí, L. Rook, and P. Andrews (eds.), Hominoid Evolution and Climatic Change in Europe, Volume 1. The Evolution of Neogene Terrestrial Ecosystems in Europe, 113–126. Cambridge University Press, Cambridge.
- Mottl, M. 1970. Die jungtertiären Säugertierfaunan der Steiermark, sudost Österreich. Mitteilungen des Museums für Bergbau, Geologie und Technik 13: 43–71.

- Owen, R. 1848. Description of teeth and portions of jaws of two extinct anthracotherioid quadrupeds (*Hyopotamus vectianus* and *Hyop. bovinus*) discovered by the Marchioness of Hastings in the Eocene deposits of the N.W. coast of the Isle of Wight: with an attempt to develop Cuvier's idea of the classification of pachyderms by the number of their toes. *Quarterly Journal of the Geological Society of London* 4: 103–141.
- Ozansoy, F. 1969. Sur la longévité des faunes à Hipparion et les faunes de vertebres fossiles dans la region de la mer Égée Anatolienne. *Bulletin of the Mineral Research and Exploration Institute of Turkey* 72: 130–134.
- Qiu, Z. 1990. The Chinese neogene mammalian biochronology. Its correlation with the European Neogene mammalian zonation. *In*: E.H. Lindsay, V. Fahlbusch, and P. Mein (eds.), *European Neogene Mammal Chronology*, 527–556. Published in cooperation with NATO scientific Affairs Division. Plenum Press, New York.
- Salesa, M.J., Sánchez, I.M., and Morales, J. 2001. Los cambios ambientales y la evolución de los Anchitheriinae (Perissodactyla; Equidae) durante el Mioceno en España. Actas de las XVII Jornadas de la Sociedad Española de Paleontología 5.2: 457–463.
- Sánchez, I.M., Salesa, M.J., and Morales, J. 1998. Revisión sistemática del género Anchitherium Meyer, 1834 (Equidae; Perissodactyla) en España. *Estudios Geológicos* 55 (1–2): 1–37.
- Schlosser, M. 1903. Die fossilen Säugetiere Chinas nebst einer Odontographie der recenten Antilopen. Abhandlungen der Bayerischen Akademie der Wissenschaften, 2, Cl. 22: 1–221.

Sondaar, P.Y. 1971. An Anchitherium from the Vallesian of Soblay (Ain,

France). Mémoires du B.R.G.M. V° Congrès du Néogène Méditerranéen 1 (78): 247–253.

- Sondaar, P.Y. and Staesche, U. 1975. Anchitherium in der Türkei. In: F.J. Sickenberg, D. Becker-Platen, L. Benda, D. Berg, B. Engesser, W. Gaziry, K. Heissig, K.A. Hunermann, P.Y. Sondaar, N. Schmidt-Kittler, K. Staesche, U. Staesche, P. Steffens, and H. Tobien (eds.), Die Gliederung des höheren Jungtertiärs und Altquartärs in der Türkei nach Vertebraten und ihre Bedeutung für die internationale Neogen-Stratigraphie. Geologisches Jahrbuch 15: 137–138.
- Sondaar, P.Y. and Staesche, U. 1978. The biostratigraphical applications of the genus *Hipparion* with special references to the Turkish representatives. *Proceedings of the Koninklijke Nederlandse Akademie van Wetenschappen, Amsterdam, ser. B* 81 (3): 370–385.
- Thenius, E. 1950. Über den Nachweis von Anchitherium aurelianense im Pannon des Wiener Beckens. Anzeiger Österreichische Akademie der Wissenschaften. Mathematisch-Naturwissenschaftliche Klasse 8: 174–181.
- Tleuberdina, P. and Forstén, A. 2001. *Anchitherium* (Mammalia, Equidae) from Kazakhstan, Central Asia. *Geobios* 34 (4): 449–456.
- Villalta, J.F. and Crusafont, M. 1945. Un Anchitherium en el Pontiense español. Anchitherium sampelayoi, nova sp. Notas y Comunicaciones del Instituto Geológico y Minero de España 14: 51–82.
- Viret, J. 1945. Sur le coexistence des équidés Anchitherium et Hipparion en Europe occidentale. Bulletin de la Societé Géologique de France, 5e serie 15: 361–364.
- Zhai, R.J. 1962. On the generic character of "Hypohippus zitteli". Vertebrata Palasiatica 6 (1): 48–55.
- Zhai, R.J. and Cai, T. 1984. The Tertiary System of Gansu Province. *Gansu Geology* 1984: 1–40.